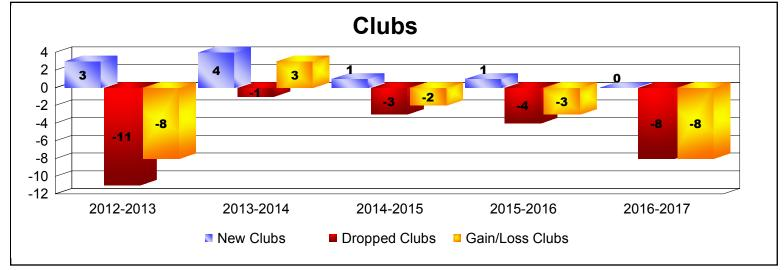
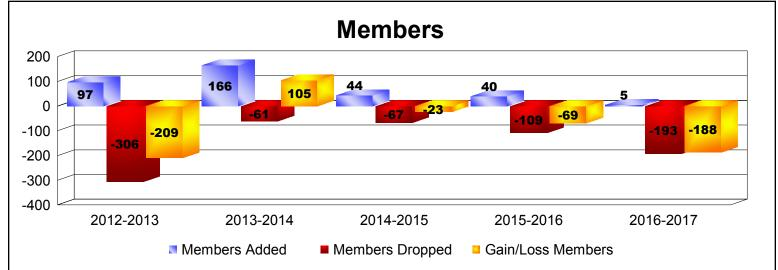
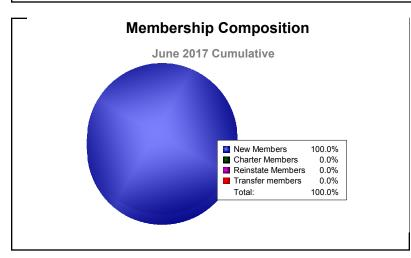

Disbanded DistrictsAs of June 2017 Cumulative

| Year | New Clubs | Dropped Clubs | Gain/ Loss Clubs | New Members | Charter Members | Reinstate Members | Transfer Members | Total Member Added | Total Members Dropped | Gain/ Loss Members |
|-----------|--------------|------------------|------------------------|----------------|--------------------|----------------------|---------------------|--------------------------|-----------------------------|--------------------------|
| 2012-2013 | 3 | -11 | -8 | 34 | 62 | 0 | 1 | 97 | -306 | -209 |
| 2013-2014 | 4 | -1 | 3 | 25 | 133 | 5 | 3 | 166 | -61 | 105 |
| 2014-2015 | 1 | -3 | -2 | 5 | 32 | 5 | 2 | 44 | -67 | -23 |
| 2015-2016 | 1 | -4 | -3 | 17 | 23 | 0 | 0 | 40 | -109 | -69 |
| 2016-2017 | 0 | -8 | -8 | 5 | 0 | 0 | 0 | 5 | -193 | -188 |
| Average | 2 | -5 | -4 | 17 | 50 | 2 | 1 | 70 | -147 | -77 |









MBR0065 Page 1 of 1 7/21/2017 12:51:03PM